# **Calcom Cement India Limited** A Subsidiary of Dalmia Cement Bharat Limited

Umrangso, Assam

Submission of Presentation : 11<sup>th</sup> Aug'22 Award Presentation Date

: 24<sup>th</sup> Aug'22



2 of 31

## We Welcome

### You All To The Presentation Of Our Unit At CII National Award For Excellence In Energy Management 2022



Sh Pallab Kumar Kalita, Assistant General Manager <u>Kalita.pallab@dalmiacement.com</u> +91 9678075714



Sh Suman Nath. Assistant Manager <u>nath.suman@dalmiacement.com</u> +91 8011002489



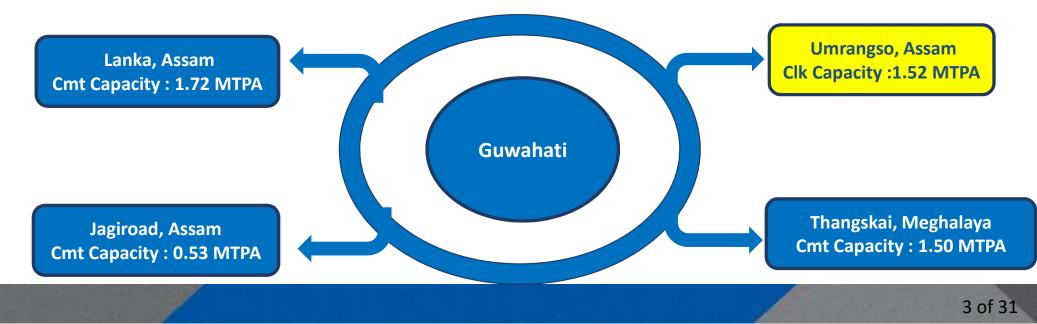
Sh Karthik B, Assistant Manager <u>b.karthik@dalmiabharat.com</u> +91 8011002421



### **Brief Introduction of Calcom Cement India Limited, Umrangso :-**

- 2004 : Established Calcom Cement India Limited By Other Group.
- **2010** : Lanka Grinding Unit Commissioned By Other Group.
- **2012** : Taken Over By Dalmia Cement Bharat Limited.
- 2015 : Umrangso Clinkerisation Unit Commissioned.



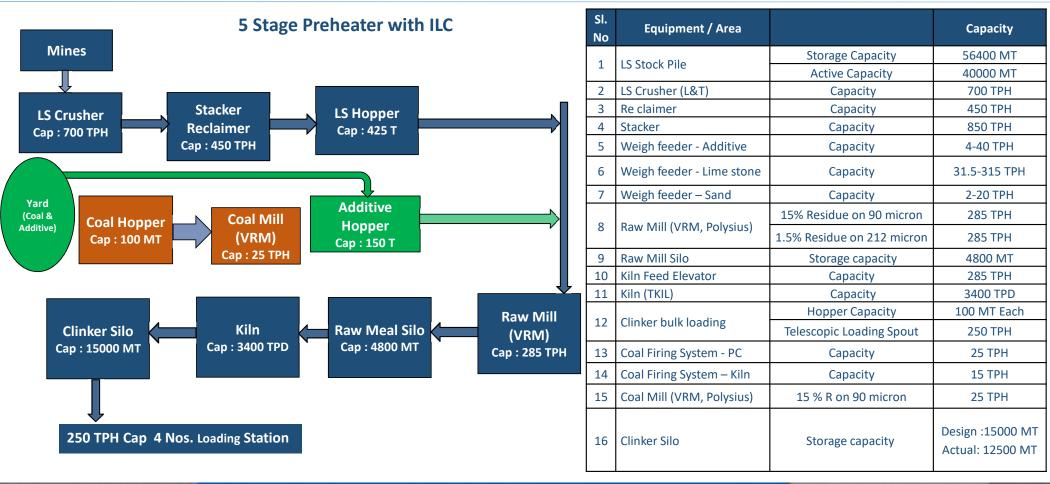


#### Group Presence In North East :-



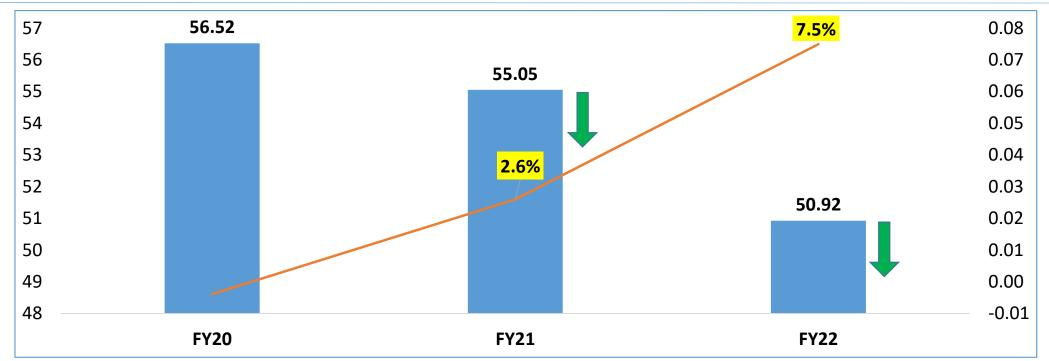
### Technology / Specifications of Major Sections :-





## Specific Power Consumption in Trend (KWH/T of Clinker) :-





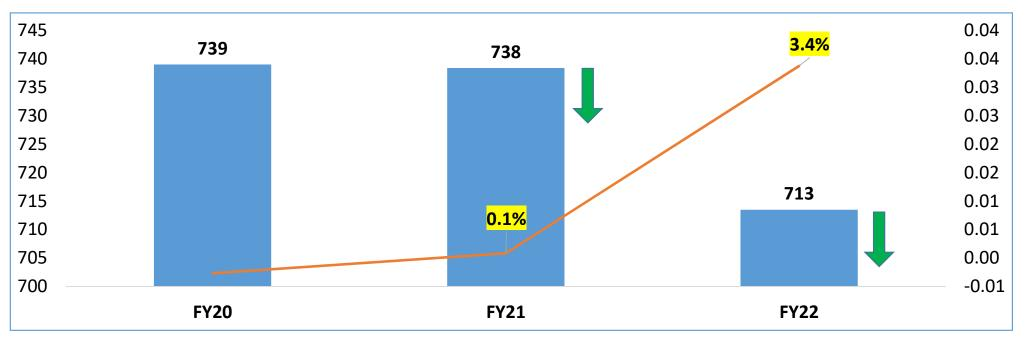
#% of improvement is correspond to previous year

#### Major Initiative Executed :-

- ✓ High efficiency PH, RM, RABH and cooler Fan, CFD analysis & recommended modification in PH, RM, CM & RABH circuit.
- ✓ Start of New mines.

## Specific Heat Consumption in Trend (Kcal/Kg of Clinker) :-





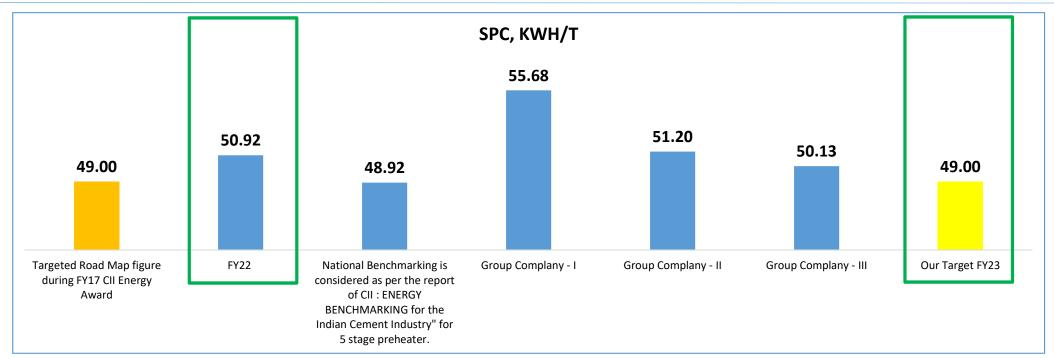
<sup># %</sup> of improvement is correspond to previous year

#### Major Initiative Executed :-

- Multicore at Coal firing as well as Kiln Feed , CBA for Lime Stone, Pyro jet Burner, Kiln inlet seal, CFD analysis & implementation of recommendation in PH circuit.
- ✓ Start of New mines.





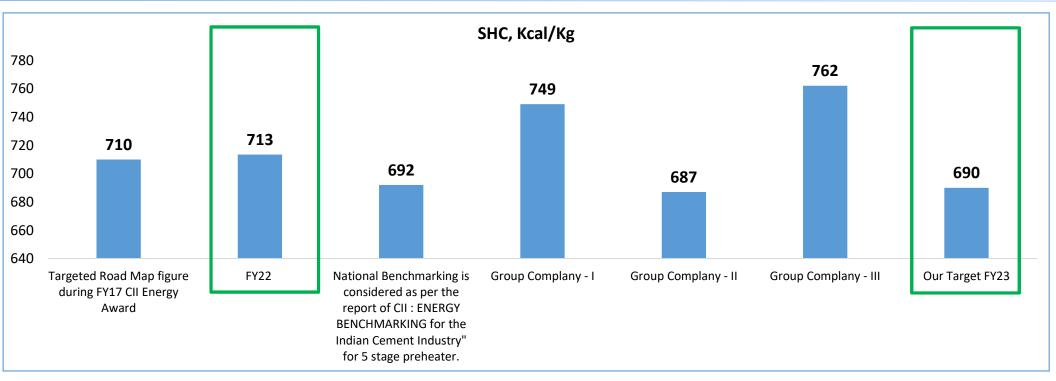


#### Major Initiative Planned for FY23 :-

- ✓ Installation of IKN pendulum cooler by replacing grate cooler Completed on 14<sup>th</sup> Aug'22.
- ✓ Coal Mill & Raw Mill Duct modification (Increase of Diameter) for enhancement of Productivity Completed on 14<sup>th</sup> Aug'22.

## Road Map to achieve national / global benchmark :-





#### Major Initiative Planned for FY23 :-

- ✓ Installation of IKN pendulum cooler by replacing grate cooler (Expected Saving of 20 Kcal/kg) Completed on 14<sup>th</sup> Aug'22
- ✓ Increase of Calciner Height Completed on 14<sup>th</sup> Aug'22

### Major Encon project planned during 2022-2023 :-



Sl.No	Description of Project	Saving on SPC, KWH/T	Saving on SHC, Kcal/Kg	Required for enhancement of Productivity		Remarks
	Installation of IKN Pendulum cooler (93 Sqm) by replacing Grate Cooler (65 Sqm)	0.6	15	Yes	Aug'22	Completed, 14 <sup>th</sup> Aug'22
2	Increase of Calciner Height by 47 Meter (840 m3 to 1498 m3)	-	5	Yes	Aug'22	Completed, 14 <sup>th</sup> Aug'22
	Modification of Raw Mill Duct (Cyclone outlet to RM Fan inlet) by increasing of diameter from 3.1 meter to 3.5 meter	0.2	-	Yes	Aug'22	Completed, 14 <sup>th</sup> Aug'22
	Modification of Coal Mill Duct [Mill Outlet to BH inlet & BH outlet to Fan inlet] by increasing of diameter from 1.15 meter to 1.40 meter	-	-	Yes	Aug'22	Completed, 14 <sup>th</sup> Aug'22
5	Capacity enhancement of Kiln Feed elevator from 240 TPH to 285 TPH	-	-	Yes	Aug'22	Completed, 14 <sup>th</sup> Aug'22
6	Upgradation of Kiln main drive for higher RPM of 6.0	-	-	Yes	Aug'22	Completed, 14 <sup>th</sup> Aug'22
7	Coal mixing arrangement with full portal system along with tipper car arrangement	-	-	Yes	Mar'23	All material ordered / Civil work is under progress
8	Installation & commissioning of 5 MWp Solar for Umrangso unit at our Lanka Grinding unit ( 70 KM from Umrangso plant) & wheeling of Solar power	-	-	-	Aug'22	Completed
9	Installation & commissioning of 6.2 MW WHRS	-	-	-	Sep'22 Oct'22	AQC - By Sep'22 PH - By Oct'22
	Total	0.8	20			

✓ Investment (SI no 1 to 7) – Rs 85 Crs, WHRS – Rs 108 Crs, Solar (5MWp) - Rs 20 Crs.

### **Energy Saving projects implemented During Last three years :-**



Year	No of Energy Saving Projects	Investment (INR Million)	Electrical Saving (Million kWh)	Thermal savings (Million Kcal)	Savings (INR Million)	Impact on SEC (Electrical kWh/MT Clinker)	Impact on SEC ( Thermal kcal/Kg Clinker)
FY 2019-20	4	2.6	0.6	0.0	3.9	0.7	0.0
FY 2020-21	8	16.3	2.5	7770.2	27.2	2.6	8.1
FY 2021-22	5	8.8	1.4	19343.3	36.6	1.3	17.8
Total	17	28	5	27114	68	4.6	26

# Only Major Projects are included.

#### Major Project Executed During Last Three years :-

- 1. Installation of high efficiency PH, RM & RABH Fan.
- 2. CFD analysis at PH, RM & Coal Mill circuit and implementation of recommended modification.
- 3. Intelligent Flow Controller for Compress air.
- 4. Upgradation on Down Comer Water Spray.
- 5. VFD on Bag filer fans .
- 6. Upgradation of Burner pipe to Pyro jet burner.
- 7. Installation of Kiln outlet seal.



#### **Innovative projects :-** Reduction of Pressure Drop on Preheater Top Cyclone



#### **Reduction of Pressure Drop on Preheater Top Cyclone :-**

Preheater twin top cyclone was running at Higher pressure drop (160 mmwg) since commissioning of the plant during Apr'15. We did brain storming along with team and below mentioned actions were carried out : -

- Pressure & temperature are cross checked manually & found to be ok.
- Checked for any material accumulation/coating formation inside & found to be all clear.
- Gas velocity at cyclone measured/calculated & found to be on the higher side.

So, we decided to do a Computational Fluid Dynamics (CFD) study for top twin cyclone as well as down comer duct to identify root cause of high pressure drop.

#### **Trigger for implementing the project :-**

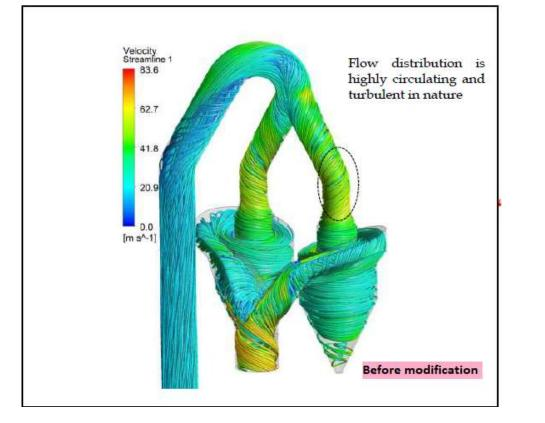
- ✓ Reduction in pressure drop at top cyclone.
- ✓ Improvement of heat transfer at top cyclone.
- ✓ Reduction on Specific Power Consumption of Preheater Fan.
- ✓ Reduction of specific heat consumption.

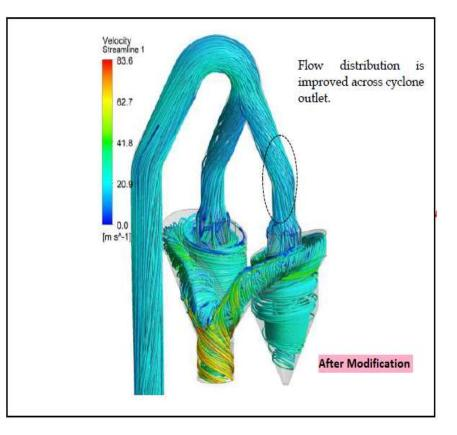
#### **Improvement :-**

- ✓ Reduction of Pressure drop by 40 mmwg (From 160 mmwg to 120 mmwg.)
- ✓ Reduction of PH fan specific heat consumption by 0.44 KWH/T of clinker.
- ✓ No visible improvement observed in heat transfer.

### **Innovative projects :-**





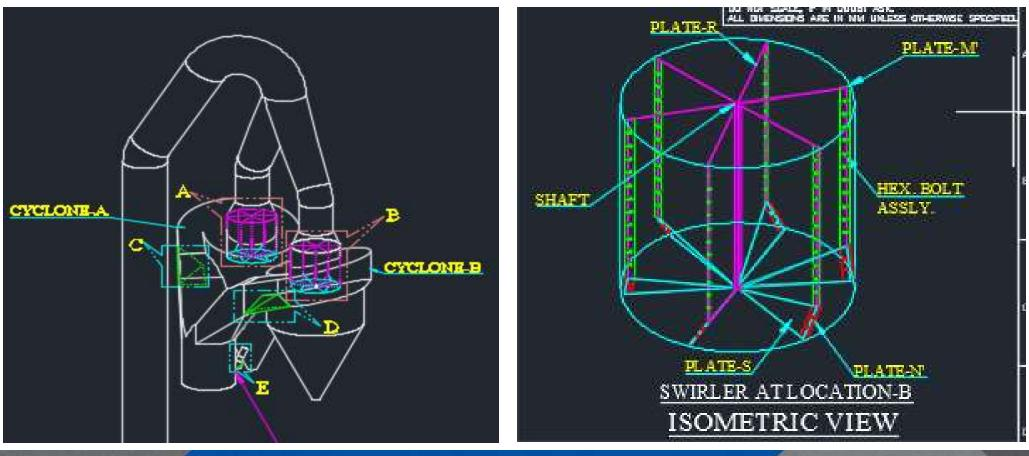




### **Innovative projects :-**



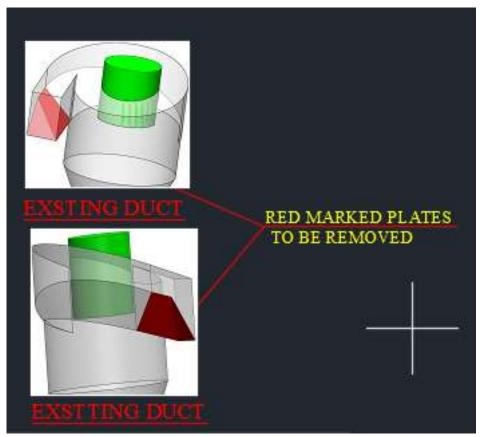
### **Modification carried out :-**



### **Innovative projects :-**




### **Modification carried out :-**



### **Major Modification Carried out:-**

- 1. Modification in cyclone inlet to increase area.
- 2. Providing Swirler plates in riser ducts.
- 3. Baffle plates installed in DC duct bend portion.



#### **Utilization of renewable Energy Source :-**



- Till now we have installed only solar lights plant as well as on CSR activities & no such major work carried out for renewable Energy. However we are under execution of WHRS & Solar as mentioned below :-
  - ✓ 6.2 MW WHRS is under execution & expected completion by Sep'22 /Oct'22.
  - ✓ 20 MWp off site Solar installed at out nearby grinding unit & we are getting power from Jul'22 onwards.
- RPO Obligation Nil as on date.







#### Waste Utilization and Management :-

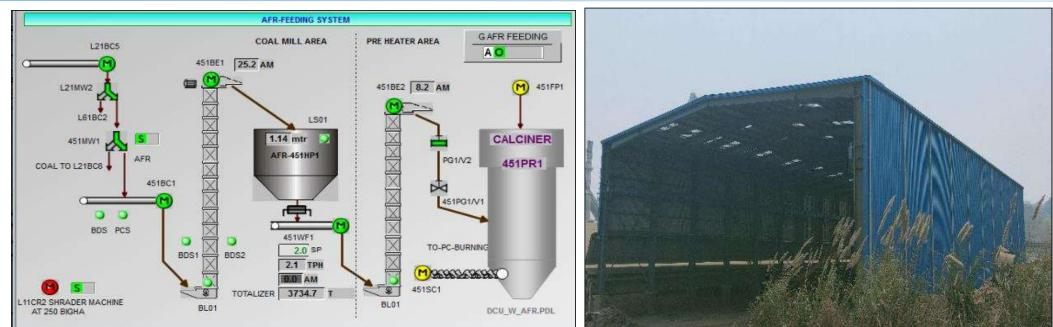
SI No	Sl.No Water as fuel		Quantity	y in KMT		GC	V, Kcal/k	g		TSR %	
51.100		FY 19-20	FY 20-21	FY 21-22	Total	FY 19-20 F	Y 20-21	FY 21-22	FY 19-20	FY 20-21	FY 21-22
1	Saw Dust	1.81	3.75	2.76	8.32	2829	2126	2101	0.65	1.12	0.75
2	Fire Wood	0.94	0.08		1.02	3261	3392		0.39	0.04	-
3	Sugercane Bugasse			0.60	0.60			3262	-	-	0.25
4	Plastic Waste	0.37	1.02	0.43	1.81	4494	4458	4430	0.21	0.64	0.24
5	RDF			0.16	0.16			1919	-	-	0.04
6	Bamboo Dust	0.46	0.45		0.91	3247	3228		0.19	0.21	-
7	HDPE Mtrl		0.03	0.02	0.05		5748	5040	-	0.02	0.02
8	Bamboo	0.73	0.01		0.74	3323	3392		0.31	0.01	-
9	Herbal Waste	0.11			0.11	2926			0.04	-	-
10	Fly Ash Bags	0.43			0.43	1670			0.09	-	-
11	Pharma Waste		0.29	0.78	1.06		3085	2751	-	0.12	0.27
12	Carbon Black	0.02	0.56	0.37	0.95	6694	6622	6594	0.02	0.52	0.31
13	Rice husk		0.13	0.00	0.13		2407	2797	-	0.04	0.00
14	Dry Coke 2		0.01		0.01		4582		-	0.01	-
15	Dry Coke 1		0.01		0.01		4440		-	0.01	-
16	Ink Waste/Nitrocellulose		0.03	0.01	0.03		6556	6541	-	0.02	0.01
17	Edible Product		0.04	0.09	0.13		3037	2898	-	0.02	0.03
18	Sludge		0.05	0.21	0.27		752	587	-	0.01	0.02
19	BBD Liquid			0.01	0.01			5369	-	-	0.00
20	Spent Charcoal		0.01		0.01		2071		-	0.00	-
21	Prcsorgresl			0.00	0.00			5751	-	-	0.00
22	Oilsoak Cotton Waste			0.01	0.01			3095	-	-	0.00
23	Spent Addditives		0.01	0.01	0.02		2141	4017	-	0.00	0.00
	Overall	4.87	6.48	5.43	16.77	3071	3060	2784	1.89	2.79	1.95

#### **Major Infrastructure of AFR :-**

- 1. Covered Shed & storage area
- 2. Wood Shredder Machine 5 TPH
- 3. Bamboo Shredder Machine 5 TPH
- 4. Plastic Shredder Machine 5 TPH
- 5. Plastic/RDF Shredder Machine 20 TPH
- 6. Feeding System through hoist at PH.



#### Waste Utilization and Management :-



#### Proposed upgradation of AFR infra:-

- Full fledged feeding system for higher TSR % Capex under finalization & Study and preparation of drawing completed.
- Increase of Calciner height Completed, 14th Aug'22.



### **GHG Inventorization :-**

CO2 Emission (Kg/MT of Clinker)								
Unit / Company	FY 21	FY 22	Apr'22	May'22	Jun'22	July'22	YTD July'22	
USO	785	787	783	786	788	785	785	
789	707			78	8			
788 787	787		786					
<sup>786</sup> 785			780			785	785	
785						785	785	
784		783						
783								
782								
781								
FY 21	FY 22	Apr'22	May'22	Jun'	22 .	July'22	YTD July'22	

#### Action Plan for Reduction of CO2 Emission :-

- ✓ Increase of AFR usages from 2~5 % to 20~25 %
- ✓ Increase usage of Bio Diesel at Mines as well as Raw Material Handling Equipment.
- Higher Usage of Solar Power ( 5 MWp commissioned at off side & 200 MWp under initial planning- Drone survey & due digallane completed )
- ✓ Bio Diversity Park.
- ✓ Bamboo plantation all around plant villages.
- ✓ CCBC installation from mines to Plant. (Reduction of approx. 2217 Ton of CO2 annually)

#### **GHG Inventorization :-**





Bamboo Plantation At Nearby Villages



✓ Approx. 65000 Nos of Bamboo Sampling Planted at nearby villages covering 145 Ha (Total House Hold – 326 Nos from 13 Villages).

- ✓ We shall be using these Bamboo as AFR after 2~3 years.
- ✓ This will be a WIN WIN situation for villagers as well as us & improve local farmers income.

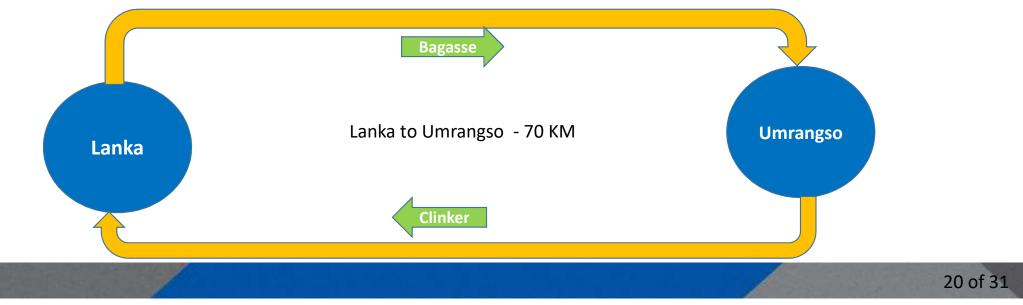
### **Green Supply Chain Management :-**

#### **Executed Project :-**

- Clinker carrying vehicles to our grinding unit are being used for transportation of Bagasse on return load.
- During FY21-22, we have executed 211 Trips on return load (2221 MT of material).

#### Upcoming Project which are under discussion :-

• Usages of coal trucks for supply of Clinker on return load.





### Team Work, Employee Involvement & Monitoring :-





#### Team Work, Employee Involvement & Monitoring :-

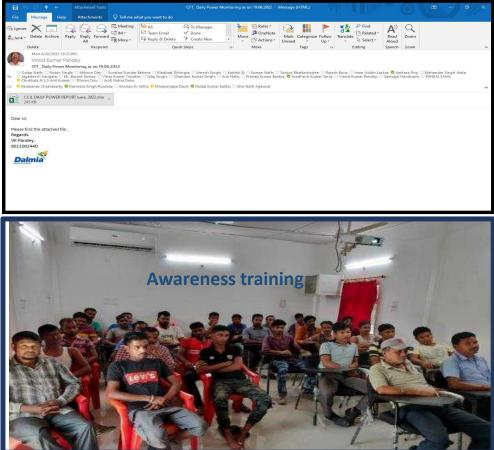
Dalmia Bharat Group

- Daily power consumption report circulation (Drive Wise) to all concern.
- Daily review of power consumption detail during production meeting chaired by Unit Head.
- Energy committee meeting & review.
- Daily Circulation of Specific power consumption to all concern along with historical data.
- Idea collection through drop box, review & implementation.
- Energy audit (Internal & external).
- Onsite & off site training as per training calendar.
- Approval of capex/opex on priority for all Energy Saving project / initiatives.
- Mobile app for KPI monitoring.
- MIP & KAIZEN at all level.

#### Team Work, Employee Involvement & Monitoring :-



	кwн	Avg KW	Running Hrs	Production	SPC, KWH/T of Material	SPC, KWH/T of Clinker
ASEB	191500					
KILN						
Kiln Main Drive(400KW)	8608	359		3330	2.58	2.58
PH FAN (1260KW)	24595	1025		3330	7.39	7.39
RABH FAN (725KW)	8520	355		3330	2.56	2.56
COOLER FAN (1329KW)	16232	676		3330	4.87	4.87
AUX	18720	780		3330	5.62	5.62
TOTAL KILN POWER	76675		24.00	3330	23.03	23.03
RAW MILL						
Raw mill main motor drive (2500KW)	38152	2035	mple	5409	7.05	10.58
Raw mill fan motor drive (2100KW)	38560	2057	ample	5409	7.13	10.69
Raw Mill separator (120KW)	1609	86		5409	0.30	0.45
AUX	9378	500		5409	1.73	2.60
TOTAL RAWMILL POWER	87699		18.75	5409	16.21	24.32
COALMILL						
Coal Consumption				449		
COAL MILL MAIN DRIVE (410KW)	6068	345		460	13.19	1.78
COAL MILL FAN DRIVE (350KW)	6041	344		460	13.13	1.77
AUX	2311	132		460	5.02	0.68
TOTAL COALMILL POWER	14420		17.57	460	31.35	4.23
CRUSHER						
Crusher Main Drive (840KW)	3185	422		6171	0.52	0.70
AUX	1834	243		6171	0.30	0.40
TOTAL CRUSHER POWER	5019		7.55	6171	0.81	1.10



## Awareness Rally :-





#### Implementation of ISO 50001 :-



CCIL-USO	ENERGY MANAGEMENT MANUAL	ISSUE NO.	CCIL/EnMS/F63-01
TITLE	ELECTRICAL ENERGY REVIEW	REVISION NO	00
	REPORT	DATE	1/11/2019
SECTION NO	EnM : ERR	PAGE NO.	Page 1 of 15



#### ENERGY MANAGEMENT TEAM

SI No.	Name	Function	Responsibilities
	Ravindra Singh		Policy making
1	Routela, Chairman,	Technical Head	To provide necessary resources
	EnMS Team		To support the implementation and coordinate
	Color Noth MD:		To support the implementation and coordinate
2	Golap Nath- MR: IMS	Process	Promote awareness among the employees
			To report to Top management
	Mautumpiana Dach	Electrical &	To conduct energy review in the sections
3	Mrutyunjaya Dash - Team Leader	Instrumentation	To implement energy objectives and targets
200000		instrumentation	To report to Top management
	K <u>K</u> Sethi, Team Member		To conduct energy review in the sections
4		Mechanical	ounprement energy objectives and targets
			Coordination with Team Leader (TL)
2	Pallab Kumar Kalita, Team Member		To review on the objectives & targets
5		Operation	Promote awareness among the employees
			To report to Top management
	Amitava Pov. Team		To review on the compliance of rules/act
6	Amitava Roy, Team Member	Quality Control	Promote awareness among the employees
		CG 38 C	Coordination with Team Leader (TL)
			To procure material keeping in view of the Energy
7	Arun Kumar, Team	Commercial	policy
1	Member	commercial	Promote awareness among the employees
			Coordination with Team Leader (TL)

- Identification of Key initiatives for Energy Consumption.
- Regular review at site team & audit (Internal & External).
- Implementation & reward.

25 of 31

**Bharat Group** 

#### Learning from CII Energy Award or any other award program :-

- ✓ Installation of temperature sensor at Cooling tower.
- ✓ FRB fan blades for Kiln shell cooling fan.
- ✓ Interlocking of Shell cooling fan with Kiln shell temperature.
- ✓ HR Paint inside Calciner to get saving on heat consumption.
- ✓ Water spray Nozzle upgradation in PH down comer water spray.
- ✓ Intelligent Flow Controller to maintain compressed air pressure.
- ✓ Removal of louver damper from Fans Cooler fan.
- ✓ Installation of Belt tear monitoring arrangement.





#### Award, acknowledgement & major achievement :-





National Award "ENERGY EFFICIENT UNIT" on 2017



5S "Gold Award from QCFI" on 2018



55 "Platinum Award from ABK AOTS" - Sustenance on 2019



5S "Platinum Award from QCFI" on 2019



55 "Platinum Award from ABK AOTS" on 2018



Mines Environment & Mineral Conservation Week 2018-19 IBM North East Region



#### Award, acknowledgement & major achievement :-





## **CSR Activity :-**





#### **CSR Activities : -**



#### **Observations by NABARD :**

Amount Sanctioned

Rating

Average Survival Rate

Family Covered

Area Covered

- : 237.98 Lakhs
- : Excellent
- : 86%
- : 500 Nos
- : 500 Acres





